## **GENERAL PUMP & EQUIPMENT CO., INC.** MANUFACTURING QUALITY HYDROSTATIC TESTING EQUIPMENT FOR CONTRACTORS AND INDUSTRY SINCE 1969

MANUFACTURING QUALITY HYDROSTATIC TESTING EQUIPMENT FOR CONTRACTORS AND INDUSTRY SINCE 1969 3276 BRUENING AVENUE SW CANTON, OHIO 44706 PHONE 330-455-2100 TOLL FREE 800-594-5178 EMAIL gentest@bright.net

## MODEL 6334 AND 6334-350 HYDRO-TEST PARTS LIST

### <u>PART NO</u>.

### DESCRIPTION

B11	Exterior Case
B13	TEFC Motor <sup>3</sup> / <sub>4</sub> HP Pre-wired
HT3X	B14 Replacement Pump
HT3XR	B15 Rebuilt Pump (Old Pump exchange)
B16	Base Plate w/ Rubber Feet
B17	Rubber Vibration Isolators
B18	Handle Grip
B19	Heavy Duty Toggle Switch
B19-SG	Heavy Duty Toggle Switch w/Safety Guard
B20	Power Supply Cord
B21	Rubber Feet
B22	Decal Pack
B20KT	Switch Kit (Includes switch, switch plate, cord w/ connectors, cord grip and switch guard)
B23	Rubber Grommets
B24	Bumper Block (Use under pump torque arm)
B25	Switch Guard
B26	Cord Grip

## **PUMP HEAD**

P101KT	Piston Repair Kit
P120KT	Seal, Guide and O-ring Kit (Includes all high pressure seals, O-rings & 2
	Carbon Guides)
P130KT	Check Valve Kit (Includes 4 complete Valves w/ O-Rings)
P140KT	Cylinder Kit (Includes 2 complete cylinders, piston repair kit, 2 carbon
	guides)

## **GENERAL PUMP & EQUIPMENT CO., INC.**

MANUFACTURING QUALITY HYDROSTATIC TESTING EQUIPMENT FOR CONTRACTORS AND INDUSTRY SINCE 1969 3276 BRUENING AVENUE SW CANTON, OHIO 44706 PHONE 330-455-2100 TOLL FREE 800-594-5178 EMAIL gentest@bright.net

## MODEL 6334 AND 6334-350 HYDRO-TEST PARTS LIST

## PART NO. DESCRIPTION

- P102 Piston Cup Spreader
- P103 Piston Cup Retainer
- P104 Carbon Piston Guide
- P105 Connecting Rod
- P107 Torque Arm (HT2X, HT3X)
- P108 Cylinder Head 3/8 bolt (HT2X, HT3X)
- P109 O-Ring Cylinder Head
- P110 Cylinder
- P111 O-ring, cylinder sleeve
- P112 Check Valve
- P113A Pump Body ( 3/8" bolt)
- P116 Main Bearing
- P117 Retainer Ring, Shaft Bearing
- P118 Retainer Ring, Housing

## REPAIR TOOLS \*\* ALL TOOLS ARE SPECIAL ORDER

- Tool A Valve Cage Extractor
- Tool B Brush & Holder
- Tool C Sleeve Removal Rod
- Tool D Valve Seat Extractor
- Tool E Pry Bar
- Tool Set Includes All Tools A-E

## INLET PIPING \*\* INLET MADE WITH ALL STAINLESS AND BRASS FITTINGS

- I2201 <sup>1</sup>/<sub>2</sub> x 2 SS Nipple
- 12202 90 Deg. SS Ell
- 12203 <sup>1</sup>/<sub>2</sub> " SS Tee
- 12204 <sup>1</sup>/<sub>2</sub> x 4 <sup>1</sup>/<sub>2</sub> SS Nipple
- I2206 Garden Hose Swivel Ftg. (Brass)
- I2207 Relief Hose w/ Fittings
- I2208 Cone Strainer
- 12209 <sup>1</sup>/<sub>2</sub>" Y-Strainer w/ <sup>1</sup>/<sub>2</sub> x CL SS Nipple
- I2220 Inlet Sub-Assembly, Complete. <u>Does not</u> include I2209 <sup>1</sup>/<sub>2</sub>" Y-Strainer.
- I2222 Inlet Sub-Assembly, Complete with I2209 ½" Y-Strainer

## **GENERAL PUMP & EQUIPMENT CO., INC.**

MANUFACTURING QUALITY HYDROSTATIC TESTING EQUIPMENT FOR CONTRACTORS AND INDUSTRY SINCE 1969 3276 BRUENING AVENUE SW CANTON, OHIO 44706 PHONE 330-455-2100 TOLL FREE 800-594-5178 EMAIL gentest@bright.net

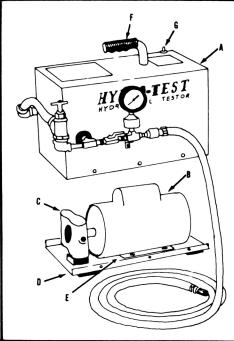
MODEL 6334 AND 6334-350 HYDRO-TEST PARTS LIST

## PART NO.

#### DESCRIPTION

## **OUTLET PIPING**

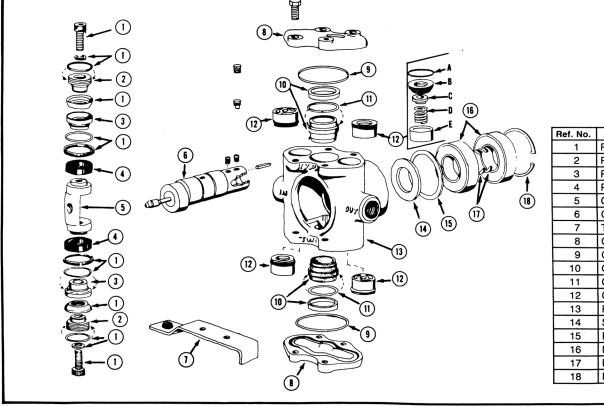
- O2102Brass Adpt. ½ x ¾ (Relief Valve)O2103Brass Relief Valve
- O2104 Brass Ell <sup>3</sup>/<sub>4</sub> x <sup>1</sup>/<sub>4</sub> High Pressure
- O2105 Stainless Niple <sup>1</sup>/<sub>4</sub> x 2
- O2106 Stainless Nipple <sup>1</sup>/<sub>4</sub> x 1 <sup>1</sup>/<sub>2</sub>
- Use for O2108 and O2111
- O2107 Extruded Brass Tee, High Pressure
- O2109 Ball Valve
- O2110 High Pressure Brass Check Valve
- O2112 Gage 0-600 psi., Glycerin Filled
- O2113 Brass Adpt. ½ x ¼
- O2120 Complete Outlet Sub-Assy. (Includes all items O2102-O2113 assembled. Does not include outlet hose.)
- O2114 <sup>1</sup>/<sub>2</sub>" Outlet Hose w/ Ends 10'
- O2124 <sup>1</sup>/<sub>2</sub>" Outlet Hose w/ Ends 15'
- O2134 <sup>1</sup>/<sub>2</sub>" Outlet Hose w/ Ends 20'
- O2115  $\frac{1}{2} \times \frac{1}{2}$  Brass Adpt. (For Hose)
- O2118 Outlet Support Bracket



# MODEL 6334, 6334-350, 6334-550 and 6334-550-1 PARTS LIST

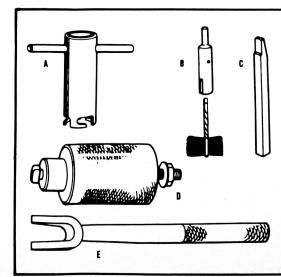
	Ref. No.	
MAJOR	A	E
	В	М
PARTS	В	М
	В	М
	С	P
	С	P
	С	R
	D	Ba
	E	R
	F	H

Ref. No.	Description	Part No.
A	Exterior Case (Steel)	B11
В	Motor, TEFC 1/2 HP (6334)	B12
В	Motor, TEFC 3/4 HP (6334-350, 550)	B13
В	Motor, TEFC 1 HP (6334-550-1)	B13-1
С	Pump, HT3X (6334, 350, 550-1)	B14 HT3X
С	Pump, HT2X (6335-550)	B14 HT2X
С	Rebuilt Pump (Exchange) See parts price sheet	
D	Base Plate with Rubber Feet	B16
E	Rubber Vibration Insulators (Motor)	B17
F	Handle Grip	B18
G	Heavy Duty Toggle Switch	B19





Ref. No.	Description	Part No.
1	Piston Repair Kit	P101
2	Piston Cup Spreader	P102
3	Piston Cup Retainer	P103
4	Piston Guide	P104
5	Connecting Rod	P105
6	Crankshaft	P106
7	Torque Arm	P107
8	Cylinder Head	P108
9	O-Ring Cylinder Head	P109
10	Cylinder Sleeve	P110
11	O-Ring (Cylinder Sleeve)	P111
12	Check Valve	P112
13	Pump Body	P113
14	Sleeve Washer	P114
15	Bearing Spacer	P115
16	Main Bearing	P116
17	Bearing Retainer Ring	P117
18	Housing Retainer Ring	P118





- A Valve Cage Extractor B - Brush & Holder
- C Sleeve Removal Rod
- D Valve Seat Extractor
- E Pry Bar Complete Set



# **INLET PIPING**

Ref. No.	Description	Part No.
14-21	Inlet Sub Assy. (Assembled)	I2220
14	Nipple (Galv.)	I2201
15	90° Ell (Galv.)	I2202
16	Tee (Galv.)	I2203
17	Nipple (Galv.)	I2204
19	Hose Swivel Fitting (Brass)	I2206
20	Relief Hose with Fittings	I2207

# **HYDRO-TEST MODELS:**

6334 (250 psi. max.)
6334-350 (350 psi. max.)
6334-550 (500 psi. max.)
6334-550-1 (500 psi. max.)

# **OUTLET PIPING**

MODELS 0334 & 0334-330		
Ref. No.	Description	Part No.
2	Adapter (Brass)	02102
3	Bronze Relief Valve	02103
4	Brass Ell	02104
5	Nipple (Stainless)	02105
6	Nipple (Stainless)	02106
7	Tee (Extruded Brass)	02107
8A	High Pressure Check Valve (Brass)	02110
9	Ball Valve (Brass)	02109
10	Adapter (Brass)	02115
11	0-600 psi. gage (Glycerine Filled)	02112
12	Adapter (Brass)	02113
13	1/2" High Pressure Hose w/Ends (For lengths see parts price sheet)	02114
2-12	Outlet Sub-Assy (Assembled)	02120

## MODELS 6334 & 6334-350

## MODELS 6334-550 & 6334-550-1

Ref. No.	Description	Part No.
2	Adapter (Brass)	02102-550
3	Bronze Relief Valve	02103-550
4	Brass Ell	02104-550
5	Nipple (Stainless)	02105
6	Nipple (Stainless)	02106
7	Tee (Extruded Brass)	02107
8A	High Pressure Check Valve (Brass)	02110
9	Ball Valve (Brass)	02109-550
10	Adapter (Brass)	02115
11	0-600 psi. gage (Glycerine Filled)	02112
12	Adapter (Brass)	02113
13	1/2" High Pressure Hose w/Ends (For lengths see parts price sheet)	02114
2-12	Outlet Sub-Assy (Assembled)	02120-550

